

Marine Engine- WP13 Series

General Specifications

Bore &Stroke 127x165 mm

Displacement 12.5L

Cylinder Number 6

Compression ratio 16:1

Fuel System Mechanical Pump

Aspiration TA

Emission Standard IMO Tier II

Duty	Model	HP	kW	RPM
P1	WP13C450-18	450	330	1800



Duty	Model	HP	kW	RPM
P1	WP13C500-18	500	368	1800

Standard Equipments

Engine and block

Cast iron frame style body structure

One-piece forged crankshaft

Separate cast iron cylinder heads and dry liners

Split-cap forged steel connecting rods

Aluminium alloy pistons with gallery oil cooling

Cooling system

Fresh / raw water heat exchanger with integrated thermostatic valves and expansion tank

Cast iron centrifugal fresh water pump, mechanically driven

Self-priming raw water pump, mechanically driven

Lubrication system

Full flow duplex type oil filters replaceable engine running

Fresh water cooled lube oil cooler plate type

Fuel system

P-type in-line injection pump or common-rail

Dual-skinned fuel pipe with alarm and leakage collector

Duplex fuel filters replaceable engine running

Water separator

Intake air and exhaust system

Washable air filter & exhaust expansion joint

Insulated dry type or water jacket exhaust manifold

Electrical system

24V electric starter motor and battery charging alternator

Voyage safeguard monitor and 5m harness

Flywheel and housing

SAE1 flywheel housing and SAE 14 size flywheel

Certification

CCS and EIAPP

Optional Equipments

Different harness length of remote monitor

Free end PTO

Equipment and factory trial according to Major Classification

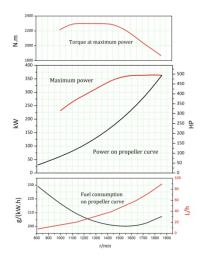
Societies rules

	P1 Duty	P2 Duty	P3 Duty	P4 Duty
Application	Unrestricted continuous	continuous	intermittent	high performance
Engine load variations	Very little or none	continuous	important	very important
Mean engine load factor	80 to 100%	30 to 80%	50%	30%
Annual working time	More than 5000 h	3000 to 5000 h	1000 to 3000h	less than 1000 h
Time at full load	unlimited	8 h each 12 h	2 h each 12 h	1 h each 12 h

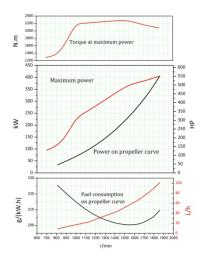


Dimensions and Weight

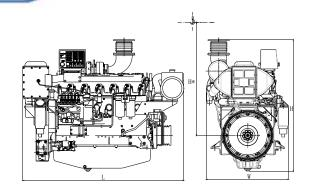
Length	1583 mm
Width	841 mm
Height	1388 mm
Dry Weight	1200 kg



WP13C450-18



WP13C500-18



Power definition

Standard ISO 3046/1 -1995(F)

Reference conditions

Ambiant temperature	25 °C
Barometric pressure	100 kPa
Relative humidity	30%
Raw water temperature	25 °C

Fuel

Relative density	$0,840 \pm 0,005$
Lower calorific power	42 700 kJ/kg
Consumption tolerances	0 ± 5 %

Lube oil

Recommend grade CF-4 15W/40

Distributed By:

Manufacturer: Weichai Power Co., Ltd Address: 197 A, Fushou East Street, High-Tech

Development Zone, Weifang, China

www.weichai.com

